

## HRL-2000-1-3 HEATLESS DESICCANT AIR DRYER GENERAL ARRANGEMENT

DRAWING NO. AT20-605

C REV.

TOLERANCES UNLESS OTHERWISE SPECIFIED:

FRACTIONS =± 1/4 "

ANGLES =  $\pm$  3° INCHES =  $\pm$  1/2 "

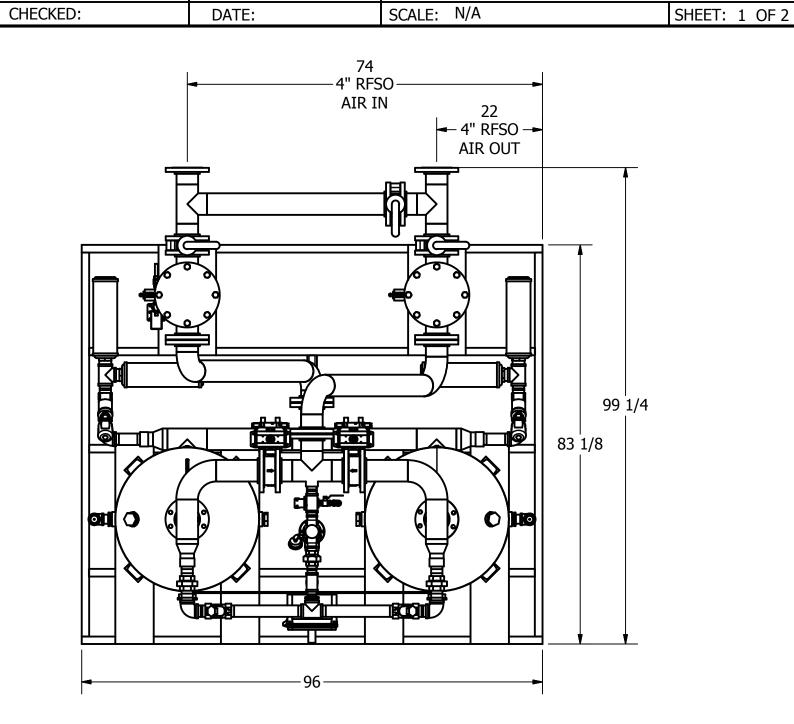
FINISH = 250

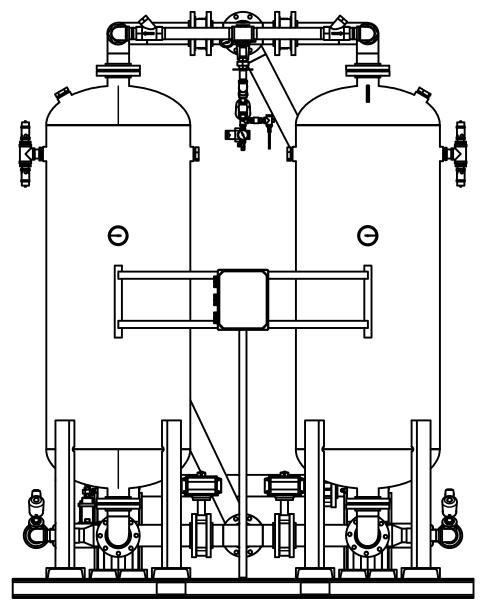
REV. ECO.

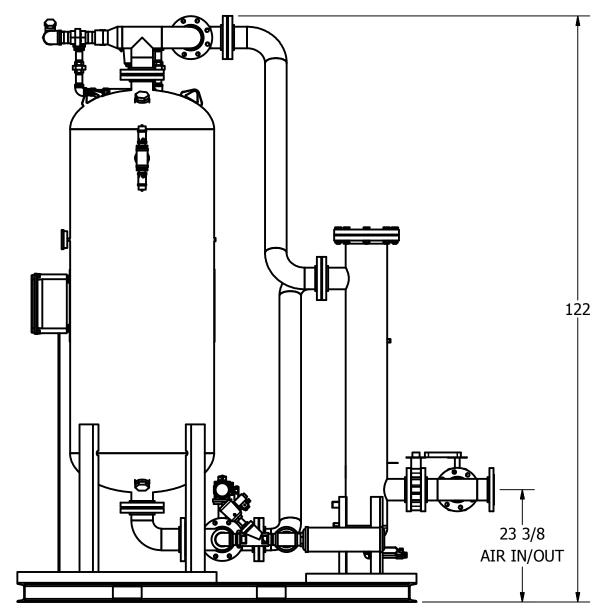
1273

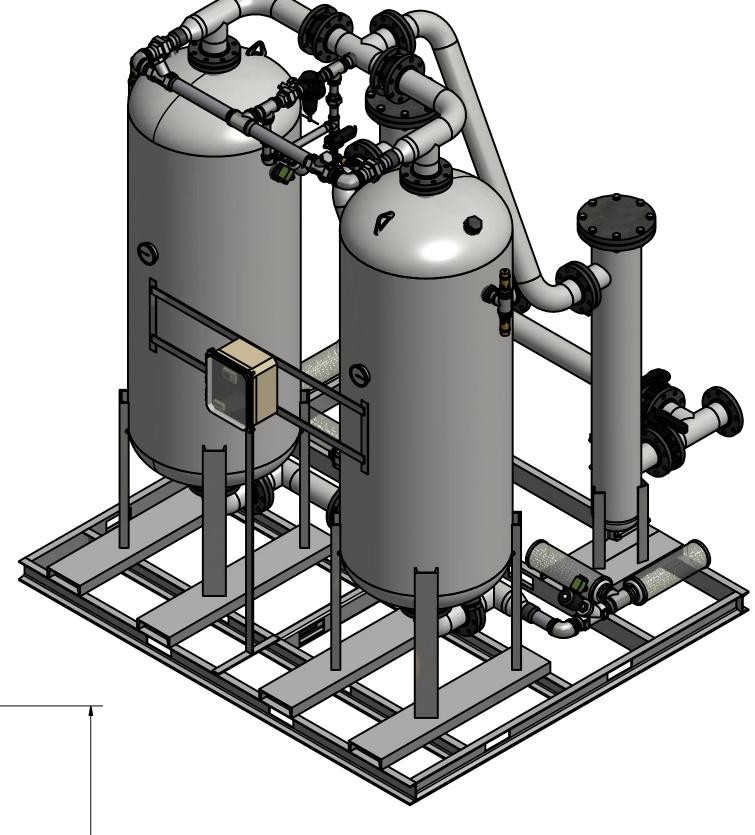
THE SPECIFICATIONS AND DRAWINGS DISCLOSED HEREIN ARE THE SOLE PROPERTY OF ALTEC AIR, AND SHALL NOT BE COPIED OR USED AS THE BASIS FOR SALE OR MANUFACTURE WITHOUT EXPRESS WRITTEN PERMISSION.

REVISION LOG		
DESCRIPTION	DATE	APPROVED
PRODUCTION UPDATES	4/26/2022	WS









## **PRELIMINARY**



DATE:

CHECKED:

## HRL-2000-1-3 HEATLESS DESICCANT AIR DRYER **GENERAL ARRANGEMENT**

SHEET: 2 OF 2

AT20-605

DRAWING NO.

SCALE: N/A

FRACTIONS =± 1/4 "

**TOLERANCES UNLESS** 

OTHERWISE SPECIFIED:

ANGLES = $\pm$  3° INCHES = $\pm$  1/2 "

FINISH = 250

THE SPECIFICATIONS AND DRAWINGS DISCLOSED HEREIN ARE THE SOLE PROPERTY OF ALTEC AIR, AND SHALL NOT BE COPIED OR USED AS THE BASIS FOR SALE OR MANUFACTURE WITHOUT EXPRESS WRITTEN PERMISSION.

**REVISION LOG** 

REV.	ECO.	DESCRIPTION	DATE	APPROVED
С	1273	PRODUCTION UPDATES	4/26/2022	WS

QTY

**ITEM** 

CHECK VALVE, PURGE 2 ANGLE BODY VALVE, REPRESS 2 1 PRESSURE REGULATOR, PURGE 3 1 PRESSURE GAUGE, PURGE 4 1 2 CHECK VALVE, OUTLET 5 PARTICULATE FILTER, CONTROL 6 1 DEW POINT MONITOR (OPTIONAL) 7 1 RELIEF VALVE, TANK 4 8 PRESSURE REGULATOR, CONTROL 9 1 10 PRESSURE GAUGE, CONTROL PRESSURE GAUGE, TANK 2 11 12 BUTTERFLY VALVE, INLET 2 13 COALESCER PRE-FILTER 1 ZERO LOSS DRAIN 14 1 15 2 ANGLE BODY VALVE, EXHAUST 16 MUFFLER, EXHAUST 4 17 1 PARTICULATE AFTER-FLTER 18 3 MANUAL BUTTERFLY VALVE, BYPASS 2,200 LBS DESICCANT

PARTS LIST

DESCRIPTION

(11)9

**PRELIMINARY**